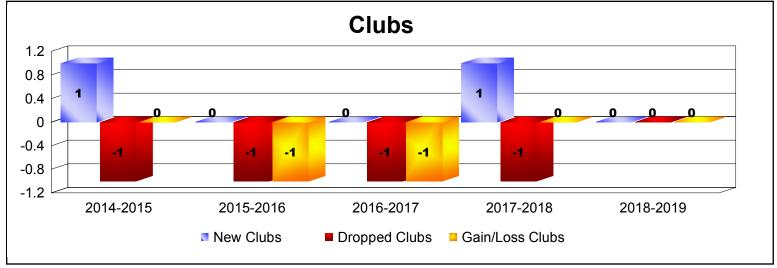
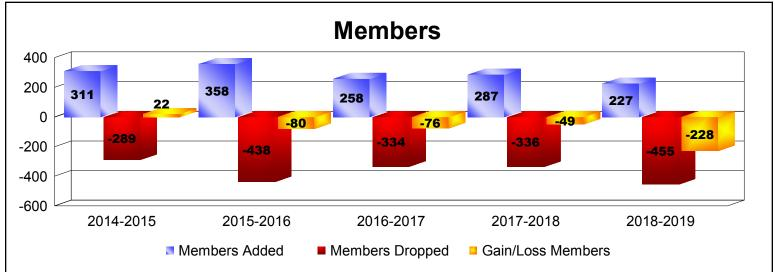
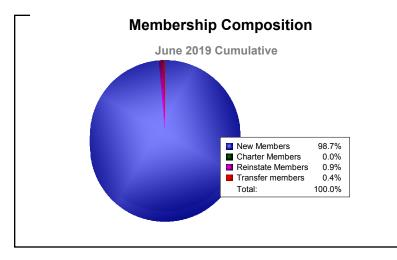
District 333 A

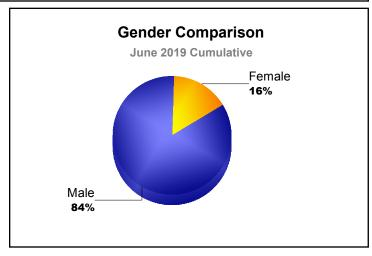
As of June 2019 Cumulative

Year	New Clubs	Dropped Clubs	Gain/ Loss Clubs	New Members	Charter Members	Reinstate Members	Transfer Members	Total Member Added	Total Members Dropped	Gain/ Loss Members
2014-2015	1	-1	0	238	20	2	51	311	-289	22
2015-2016	0	-1	-1	345	10	2	1	358	-438	-80
2016-2017	0	-1	-1	240	0	15	3	258	-334	-76
2017-2018	1	-1	0	254	29	2	2	287	-336	-49
2018-2019	0	0	0	224	0	2	1	227	-455	-228
Average	0	-1	0	260	12	5	12	288	-370	-82









MBR0065 Page 1 of 1 10/3/2019 3:09:06PM